
## How to submit your Grad Slide Show Photos and Grad Greetings Video:

1. Go to <a href="www.wetransfer.com">www.wetransfer.com</a> and press "send a file?" button.



## **WeTransfer Pro**

Get more out of WeTransfer, get Pro

- ✓ Send up to 20GB at a time
- ✓ Store up to 1 TB
- ✓ Personalize your profile

Get WeTransfer Pro

2. Agree to their Terms of Service and Cookie Policy by pressing "I agree" button.

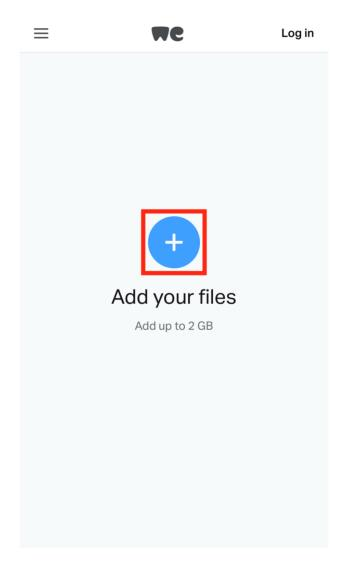




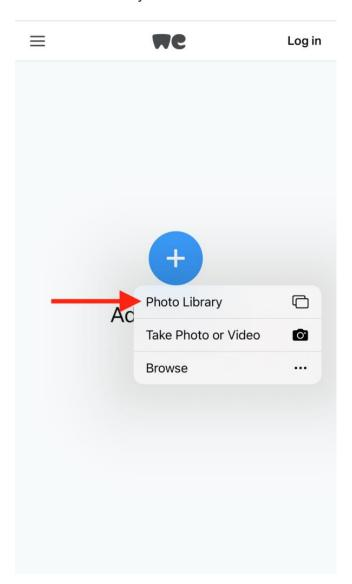
To continue, please agree to our <u>Terms of Service</u> and <u>Cookie Policy</u>. We use cookies for functional and analytical purposes and third party cookies for advertising purposes.



3. Press the blue "+" button at the center of the screen.

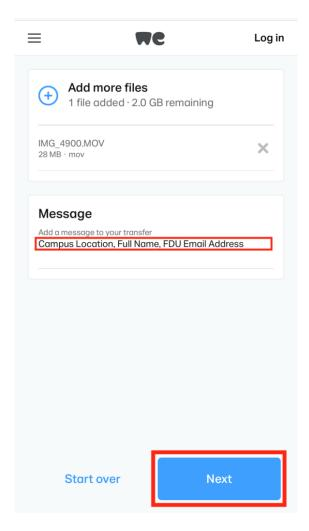


4. If on an iPhone, a pop-up will appear giving you options on a method for selecting your media. Press the "**photo library**" option on iOS and find the recorded greeting. If not on an iOS device, find the equivalent selection method that will lead you to the recorded file.

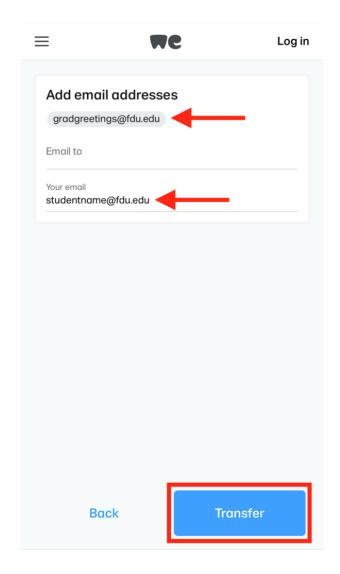


## 5. In the message field, type in your:

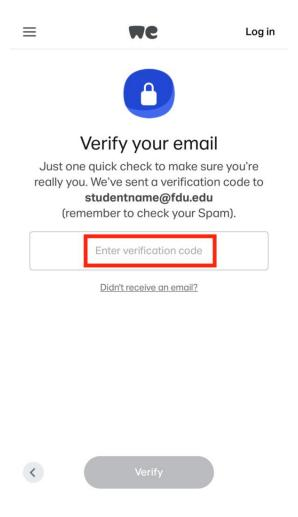
- Campus
- Full name
- Your FDU NetID email address



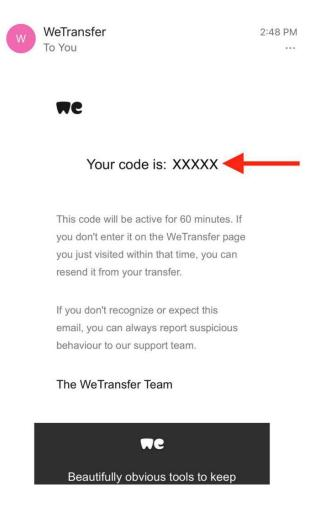
6. In the "email to" field, type in <a href="mail">gradgreetings@fdu.edu</a>, then in the "your email" field type in your FDU NetID email address.



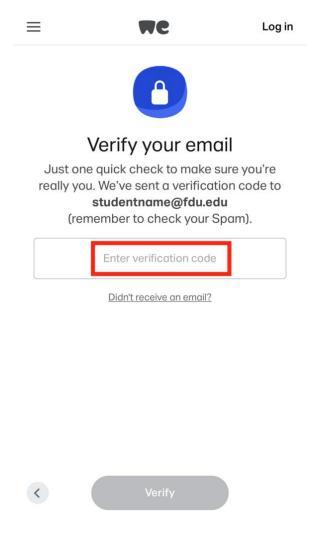
7. You will be asked to verify your email address on the next screen.



8. Access your FDU NetID email as you normally would. By now you should have received an email from WeTransfer with your unique temporary code. **Copy the copy shown** and return to your web browser. Tip: If you do not see an email from WeTransfer please check your Junk Email folder or your "other" folder.



9. Paste the code into the "enter verification code" field and then press the "verify" button at the bottom.



10. That's it! Your Photos were been submitted. You will receive an email from WeTransfer when your video had been downloaded within 24 hours.

